
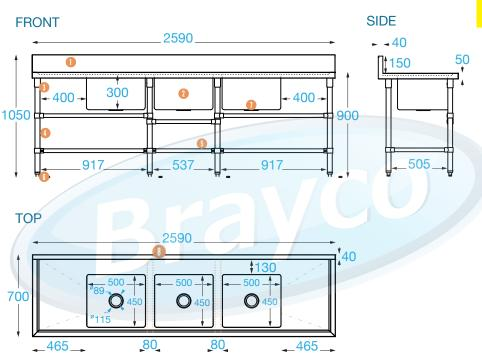
TRIPLE SINK WITH LEFT AND RIGHT HAND BENCH





COMPONENTS

Splashback

2 Fully welded bowls

3 Welded sockets

4 Stainless legs

5 Rails (back, front & side)

6 Adjustable feet

Waste outlets

DIMENSIONS

150 mm (high), 40 mm (deep)

65 Itr capacity

1.2 mm

Ø 42 mm

Ø 32 mm

up to 35 mm (max)

90 mm (diameter)

Support Bars

These products are compliant with all applicable Australian health department regulations.

It is important that your stainless steel is kept clean to extend the lifetime of the product.

700 SERIES SINK

Overall Dimensions:

2590 (w) x 700 (d) x 1050 mm (h)

Bowl Size:

500 (w) x 450 (d) x 300 mm (h) each

Capacity: 67 L each Shipping Weight: 60.6 kg **Shipping Dimensions:**

Sink: 2590 (w) x 700 (d) x 460 mm (h) Legs: 2450 (w) x 160 (d) x 100 mm (h)

Material:

Top: 1.2 mm 304 grade stainless steel Legs: 201 grade 42 mm diameter

stainless steel

PRODUCT CODE: TSRL

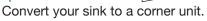
Brayco Stainless Steel is made from 95% recycled materials

FEATURES AND BENEFITS

- Sink drainer Included.
- Construction: Our units are fully stainless steel. Very sturdy.
- · Bowl: Fully welded for strength and superior durability.
- Strong: Extra support bar between bowls for added strength.
- Tap Location: Untapped to allow for universal plumbing as required.
- Bar work: Fully adjustable.
- Supplied Flat Packed: Simple assembly, instructions included.

OPTIONS

Splashback Extension:

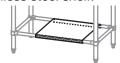


 Slatted Sink Cover: Ideal drainer tray or to rinse food. Code: SCH500

· Sink Cover: Create extra work space.

Code: SCB500

· Under-sink shelf: 650 mm long stainless steel shelf.



Code: SHELFSINK700



Brisbane • Sydney • Melbourne • Hobart • Adelaide • Perth • Auckland For more info please contact your nearest Brayco Branch 1300 272 926 | brayco.com.au