WASTE COLLECTION BENCH WITH SPLASHBACK



This 700 mm splashback bench range is modular to the Brayco 700 mm deep sinks and cabinets.



Please Note: Bin is not supplied.



WASTE COLLECTION BENCH

Overall Dimensions:

600 (w) x 700 (d) x 900 mm (h)

Loading Capacity: 200 kg

Splashback Height: 150 mm

Shipping Dimensions:

600 (w) x 700 (d) x 380 mm (h)

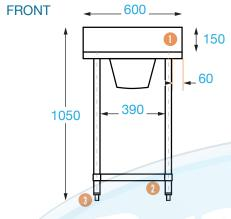
Shipping Weight: 6.5 kg

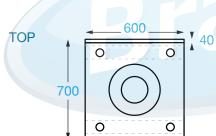
Material:

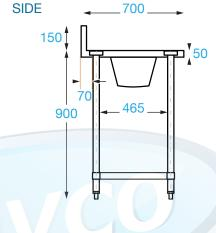
Top: 1.2 mm 304 stainless steel

Legs: 201 grade 42 mm diameter

stainless steel







LEG UPGRADES

- 410 Grade Stainless Legs & **Lockable Castors**
- 201 Grade Stainless Legs & Lockable Castors: For extremely salty or chemical conditions.
- 410 Grade Stainless Steel Legs & Screw Down Feet:

Adjustable up to 18 mm.

 201 Grade Stainless Steel Legs & Screw Down Feet:

Adjustable up to 20 mm.

PRODUCT CODE: WCBH700



Brayco Stainless Steel is made from 95% recycled materials

FEATURES AND BENEFITS

- · High Grade Stainless Steel.
- Supplied Flat Pack: Simple assembly required.
- Construction: Our units are fully stainless steel with round legs.
- Adjustable Feet: Supplied attached to leg. See additional items below for upgrade options.
- · Welded Hole: 300mm diameter.
- Extra stability: 3 support bars underneath, insanely strong.

ADDITIONAL ITEMS

- Splashback Extension: Fix to the back and/or side of your bench.
- · Leg attachments: Enclose your bench by attaching panels.

COMPONENTS

- Splashback
- 150 mm (high), 40 mm (deep) Legs
 - Ø 42 mm
- Adjustable feet Feet adjust up to 38 mm

These products are compliant with all applicable Australian health department regulations.



It is important that your stainless steel is kept clean to extend the lifetime of the product.



Brisbane • Sydney • Melbourne • Hobart • Adelaide • Perth • Auckland For more info please contact your nearest Brayco Branch 1300 272 926 | brayco.com.au